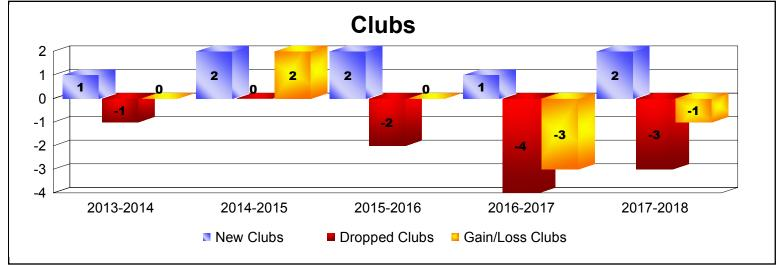
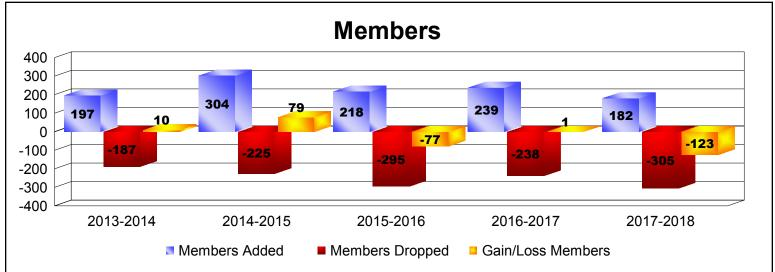
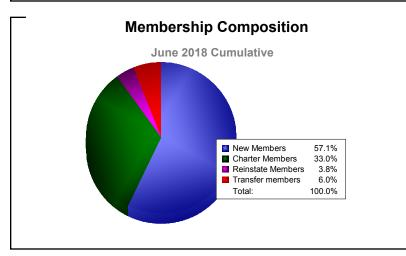
District 118 Y

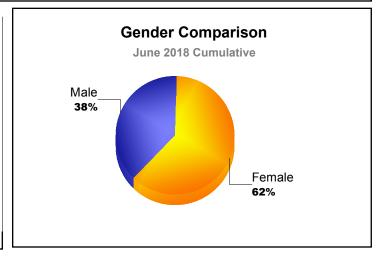
As of June 2018 Cumulative

| Year | New Clubs | Dropped Clubs | Gain/ Loss Clubs | New Members | Charter Members | Reinstate Members | Transfer Members | Total Member Added | Total Members Dropped | Gain/ Loss Members |
|-----------|--------------|------------------|------------------------|----------------|--------------------|----------------------|---------------------|--------------------------|-----------------------------|--------------------------|
| 2013-2014 | 1 | -1 | 0 | 149 | 31 | 1 | 16 | 197 | -187 | 10 |
| 2014-2015 | 2 | 0 | 2 | 211 | 69 | 10 | 14 | 304 | -225 | 79 |
| 2015-2016 | 2 | -2 | 0 | 140 | 60 | 3 | 15 | 218 | -295 | -77 |
| 2016-2017 | 1 | -4 | -3 | 185 | 40 | 3 | 11 | 239 | -238 | 1 |
| 2017-2018 | 2 | -3 | -1 | 104 | 60 | 7 | 11 | 182 | -305 | -123 |
| Average | 2 | -2 | 0 | 158 | 52 | 5 | 13 | 228 | -250 | -22 |









MBR0065 Page 1 of 1 8/27/2018 9:22:46AM